

High Productivity Cooking Steam Tilting Boiling Pan, 300lt Wall mounted, Electronic-Marine

ITEM #	
MODEL #	
NAME #	
SIS #	
AIA #	
AIA #	_



587185 (PBOT30SWJO)

Steam tilting Boiling Pan with electronic steam control 300lt, wall mounted - Marine

Short Form Specification

Item No.

AISI 304 stainless steel construction. Deep drawn vessel in AISI 316 stainless steel. Insulated and counterbalanced lid. Motorized tilting with variable speed control. Pan can be tilted beyond 90° to completely empty the food. Food is uniformly heated via the base and the side walls of the pan by an indirect heating system using integrally generated saturated steam at a maximum temperature of 125°C in a jacket with an automatic deaeration system. Safety valve avoids overpressure of the steam in the jacket. Safety thermostat protects against low water level in the double jacket. TOUCH control panel. Possibility to store recipes in single or multiphase cooking process, with different temperature settings. Built in temperature sensors for precise control of cooking process. IPX6 water resistant. Configuration: wall mounted.

Main Features

- Kettle is suitable to boil, steam, poach, braise or simmer all kinds of produce.
- Produce is uniformly heated in the vessel by an indirect heating system using saturated steam.
- Isolated upper well rim avoids risk of harm for the user.
- Max pressure of inner jacket at 1,5 bar; minimum working pressure at 0.5 bar.
- IPX6 water resistant.
- Ergonomic vessel dimensions, with a large diameter and shallow depth facilitates stirring and gentle food handling.
- Edge of the large pouring lip can be equipped with a strainer (option).
- Built in temperature sensor to precisely control the cooking process.
- Motorized, variable pan tilting with "SOFT STOP". Tilting and pouring speeds can be precisely adjusted. Pan can be tilted over 90° to facilitate pouring and cleaning operations.
- USB connection to easily update the software, upload/download recipes and download HACCP data.
- Connectivity ready for real time access to connected appliances from remote and data monitoring (requires optional accessory – contact the Company for more details).

Construction

- Cooking vessel in 1.4435 (AISI 316L) stainless steel featuring directional pouring lip. Doublejacket in 1.4404 (AISI 316L) stainless steel designed to operate at a pressure of 1.5 bar.
- External panelling and internal frame made of 1.4301 (AISI 304) stainless steel.
- Double-lined insulated lid in 1.4301 (AISI 304) stainless steel mounted on the cross beam of the unit, counterbalanced by a hinge that remains open in all positions.
- Safety valve avoids overpressure of the steam in the double jacket.
- External steam feeding; 1,5 bars working pressure.
- Safety thermostat protects against low water level in the double jacket.
- Water mixing tap is available as optional accessory to make water filling and pan cleaning easier.
- Ergonomic and user friendly thanks to the high tilting position and the pouring lip design which allow to easily fill containers.
- Front-mounted inclined led "TOUCH" control panel with recessed deep drawn casing, features self-explanatory display functions

APPROVAL:





High Productivity Cooking Steam Tilting Boiling Pan, 300lt Wall mounted, Electronic-Marine

Power Socket, TYP25, built-in, 16A/400V, PNC 912477

which guide operator throughout the cooking process: simultaneous display of actual and set temperature as well as set cooking time and remaining cooking time; real time clock; "SOFT" control for gentle heating up for delicate food; 9 power simmering levels from gentle to heavy boiling; timer for deferred start; error display for quick trouble-shooting.

- Possibility to store recipes in single or multiphase cooking process, with different temperature settings.
- Minimised presence of narrow gaps for easier cleaning of the sides to meet the highest hygiene standards.
- Can be prearranged for energy optimisation or external surveillance systems (optional).
- 98% recyclable by weight; packaging material free of toxic substances.

Included Accessories

 1 of Rear closing kit for tilting units - PNC 912703 against wall - factory fitted

Optional Accessories

• Strainer for 300, 400 and 500lt tilting boiling pans	PNC 910006	
Base plate for 300, 400 and 500lt boiling pans	PNC 910036	
 Measuring rod for 300lt tilting boiling pans 	PNC 910047	
 Strainer for dumplings for 300, 400 and 500lt tilting boiling pans 	PNC 910057	
 Scraper for dumpling strainer for boiling and braising pans 	PNC 910058	
 Food tap strainer rod for stationary round boiling pans 	PNC 910162	
 FOOD TAP STRAINER - PBOT 	PNC 911966	
 C-board (length 1500mm) for tilting units - factory fitted 	PNC 912187	
 Power Socket, CEE16, built-in, 16A/400V, IP67, red-white - factory fitted 	PNC 912468	
 Power Socket, CEE32, built-in, 32A/400V, IP67, red-white - factory fitted 	PNC 912469	
 Power Socket, SCHUKO, built-in, 16A/230V, IP68, blue-white - factory fitted 	PNC 912470	
• Power Socket, TYP23, built-in, 16A/230V, IP55, black - factory fitted	PNC 912471	
 Power Socket, TYP25, built-in, 16A/400V, IP55, black - factory fitted 	PNC 912472	
 Power Socket, SCHUKO, built-in, 16A/230V, IP55, black - factory fitted 	PNC 912473	
 Power Socket, CEE16, built-in, 16A/230V, IP67, blue-white - factory 	PNC 912474	

IP54, red-white - factory fitted		
 Manometer for tilting boiling pans - factory fitted 	PNC 912490	
 Automatic water filling for tilting units (cold) - to be ordered with water mixer - factory fitted 	PNC 912733	
 Automatic water filling (hot and cold) for tilling units - to be ordered with water mixer - factory fitted 	PNC 912735	
Kit energy optimization and potential free contact - factory fitted	PNC 912737	
 Mainswitch 25A, 2.5mm² - factory fitted 	PNC 912739	
 Spray gun for tilting units - against wall (height 400mm) - factory fitted 	PNC 912775	
 Food tap 2" for tilting boiling pans (PBOT) - factory fitted 	PNC 912779	
 External touch control device for tilting units - factory fitted 	PNC 912782	
 Emergency stop button - factory fitted 	PNC 912784	
 Mixing tap with drip stop, two knobs, 815mm height, 600mm swivelling depth for PBOT/PFET - factory fitted 	PNC 913554	
 Mixing tap with drip stop, two knobs, 815mm height, 450mm swivelling depth for PBOT/PFET - factory fitted 	PNC 913555	
 Mixing tap with drip stop, two knobs, 685mm height, 600mm swivelling depth for PBOT/PFET - factory fitted 	PNC 913556	
 Mixing tap with drip stop, two knobs, 685mm height, 450mm swivelling depth for PBOT/PFET - factory fitted 	PNC 913557	
 Mixing tap with drip stop, one lever, 815mm height, 600mm swivelling depth for PBOT/PFET - factory fitted 	PNC 913558	
 Mixing tap with drip stop, one lever, 815mm height, 450mm swivelling depth for PBOT/PFET - factory fitted 	PNC 913559	
 Mixing tap with drip stop, one lever, 685mm height, 600mm swivelling depth for PBOT/PFET - factory fitted 	PNC 913560	
 Mixing tap with drip stop, one lever, 685mm height, 450mm swivelling depth for PBOT/PFET - factory fitted 	PNC 913561	
 Mixing tap with two knobs, 520mm height, 600mm swivelling depth for PXXT- KWC - factory fitted 	PNC 913567	
 Mixing tap with one lever, 564mm height, 450mm swivelling depth for PXXT- KWC - factory fitted 	PNC 913568	
Connectivity kit for ProThermetic Boiling and Braising Pans ECAP - factory fitted	PNC 913577	



PNC 912475

PNC 912476

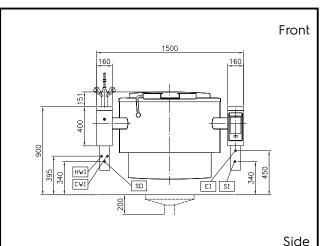
• Power Socket, TYP23, built-in,

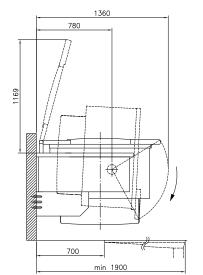
16A/230V, IP54, blue - factory fitted
• Power Socket, SCHUKO, built-in,

16A/230V, IP54, blue - factory fitted



High Productivity Cooking Steam Tilting Boiling Pan, 300lt Wall mounted, Electronic-Marine





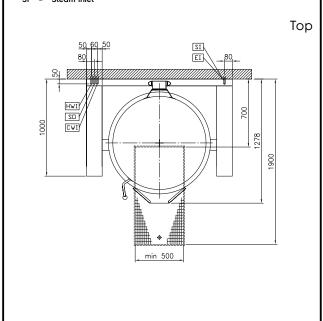
CWI1 = Cold Water inlet 1 (cleaning)

eaning) Electrical inlet (power)

SO = Steam outlet

HWI = Hot water inlet

SI = Steam inlet



Electric

Supply voltage:

587185 (PBOT30SWJO) 230 V/1 ph/50/60 Hz

Total Watts: 0.2 kW

Steam

Steam generation: External source

Steam inlet size: 1'

Steam consumption: 105 kg/hr Steam pressure Max: 1.5 bar

Steam supply, relative

dynamic pressure: 1 min bar, 1.5 max bar

Water:

Pressure, bar min/max: 2-6 bar

Installation:

Type of installation: Wall mounted

Key Information:

Configuration: Round; Tilting 50 °C Working Temperature MIN: 110 °C Working Temperature MAX: 900 mm Vessel (round) diameter: 570 mm Vessel (round) depth: External dimensions, Width: 1500 mm External dimensions, Depth: 1000 mm External dimensions, Height: 400 mm Net weight: 390 kg Net vessel useful capacity: 300 lt

Tilting mechanism: Automatic

Double jacketed lid: ✓

Heating type: Indirect



